

## PRES18 Results

(Source: Higher Education Academy, June 2018)

## Highlights

Participation rate 52%

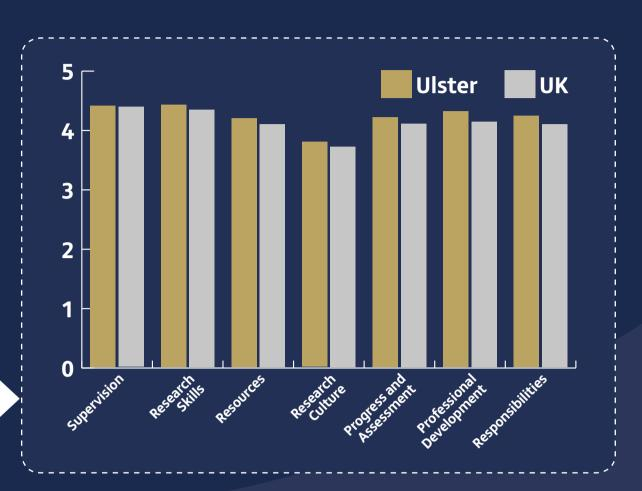


(against national average of 39%)



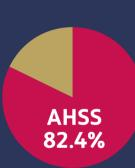
84.4% Overall PhD researcher satisfaction rate

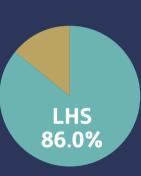
ABOVE national average in **EVERY** performance indicator

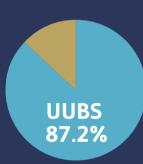


## Overall satisfaction rates by Faculty











Our Disabled, Black and Minority Ethnic PhD Researchers were ranked in UK for Employability



Our PhD Researchers were **most positive about teaching opportunities and training** for teaching:

Ulster **80%** 

Received formal training for your teaching

UK Average 67%

Ulster **57%** 

**Taught** (or demonstrated) **during research degree programme** 

UK Average 46%